




When thinking about the design for your guest bathroom or powder room, approach it as a chance to do something exciting! Use more color than normal, go bold with moody-dark paint, or spice it up with a funky pattern. This is your chance to add dramatic visual interest to a space in your home that will have a lot of eyes on it. Whether you want to redesign the whole area or just make a few relatively inexpensive updates, we're ready to help you create a room worthy of oohs and aahs.

Making a Statement

Let's start with a few good moves on the design front, regardless of what your budget may be. A great way to make a statement is with a feature wall behind the sink. Whether you're working with restricted funds or taking "the sky's the limit" approach, either an interesting tile or a fun, patterned wallpaper (or both) is a great option. Tile styles can range from a colored subway to jaw-dropping water-jet marble mosaics. There are even great tile options that are color-neutral but will add visual interest by adding texture to the space. Wallpaper is available in a plethora of amazing colors, textures, and patterns. You could alternatively add trim details like ship-lap or board and batten, which can be fairly inexpensive but look like a million dollars. Whatever option you choose, a feature wall is the way to make a statement in your guest bath.






Fancets & Fixtures

Another way to change the look of your guest bath is to update your faucet and light fixtures. You'll want to make the switch of these together so you can match or coordinate the metals and colors of these products. If you decide to keep your current countertop, be sure to choose a faucet with the same number of holes as your previous one or one with an escutcheon plate to cover holes you aren't using. When it comes to selecting new light fixtures, consider a fixture that not only provides an adequate amount of light but also coordinates with the lines of your plumbing fixture while making its own unique statement. There are an endless number of options to consider—from a basket weave or beaded pendant light to updated, modern sconces. Go with fixtures that inspire you!

Transforming your Varity

Other small adjustments that carry a big impact include tweaking the hardware, and painting your vanity cabinet. For cabinet hardware, so many amazing options are available: interesting metal finishes, glitzy or elegant acrylic, clear or crystal-like knobs and pulls, leather straps, or even industrial-inspired options that look like pipes. Changing your hardware is like putting on the perfect set of statement earrings to complete your outfit. Putting a fresh coat of paint on your cabinets can have as big of an impact as installing a brand-new vanity. This is an area where you can play with a bold color—sage or hunter green or even the Pantone color of the year: Classic Blue.



34 likes

daltoncarpetone Fun tile options that you'll love in your kitchen or bath for years to come!

View all 6 comments March 3, 2020

Painting for Impact

Want to make a big impression without totally overhauling your current design? Try painting the ceiling and trim. This is a lower-budget option that lets you make a big impact by changing the feel and design of your guest bath. This is especially a great option if you like your classic white vanity or are keen on keeping the natural wood or stain you have on your current vanity. When selecting a color for the trim and ceiling, we say go bold! This is something you can easily paint over if you ever want to switch it up again. Coordinate with the colors you like in your shower curtain, wallpaper, décor, or flooring. All you need now is a bucket of paint and a paintbrush (and some painter's tape . . . you'll definitely need some painter's tape).

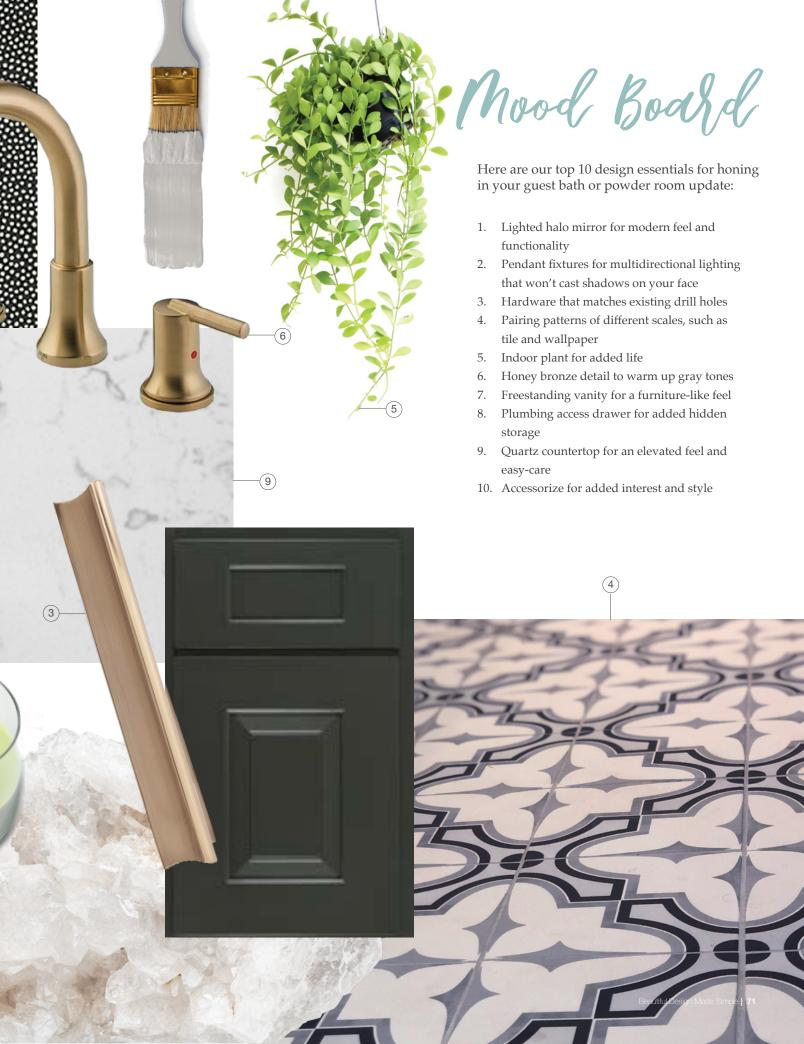
Consider New Flooring

If you have more time on your hands and a larger budget, you may want to update your floors with a new tile. If you're going bolder on patterns in other elements of your design such as the wallpaper selection, you may want to opt for a simpler patterned or textured tile. You can still spice up your flooring by having this more simplistic tile laid in an interesting way, such as in a herringbone pattern. You can use your grout color selection to highlight the pattern you choose as well. If you went with a quieter color palette for your vanity and walls, this is a great opportunity to go bold with your tile floors. We're thinking refreshing cement tiles with a multitude of fun and funky patterns or even an interesting geometric in a bold color—like a teal hexagon. Whatever option or design you're leaning toward, new tile floors will give your new bathroom a clean, updated touch.

Whatever your budget may be and no matter which of these design recommendations you go with, your guests will love the space you put together. Your home is a reflection of your style and personality, which will shine through any changes you make to your guest bath or powder room. Now have fun getting those creative thoughts flowing!

Flip the page for a visual guide of Dalton Designers' top powder room design essentials.





CONTRIBUTORS



JOANN KANDRAC & KELLY KOLE

Kandrac & Kole Interior Designs

Voted one of Atlanta's Top 20 Residential Interior Designers by the Atlanta Business Chronicle, Kandrac & Kole has been featured on HGTV as well as in publications such as *The New York Times, Better Homes & Gardens* and *Southern Home* magazines. Together, they have established a well-known reputation for their approachable, dynamic personalities, their signature use of color, and their one of a kind, custom designs.

kandrac-kole.com @kandrackole



LAURA UMANSKY

Laura U Design Collective

Founder and creative director of Laura U Design Collective, Laura Umansky is an industry leader and top Houston interior designer best known for her warm and luxuriously livable interiors. Her full-service studio comprises a diverse, multi-disciplinary team with backgrounds in architecture, interior design, graphic design, and the Fine Arts.

laurauinteriordesign.com @lauraudesigncollective



ALEEM KASSAM & PHYLLIS LUI

Kalu Interiors

Award-winning interior designers Phyllis Lui & Aleem Kassam are the principal designer duo for Kalu Interiors. For more than a decade, this Vancouver-based design firm has been creating thoughtfully curated interiors that enhance and inspire how you live.

kaluinteriors.com @kaluinteriors




ANDREA COLMAN

Fine Finishes Design

Andrea Colman is principal of Fine Finishes Design. With almost two decades of renovation and design experience, her full-service firm services clientele throughout the Greater Toronto area. The growing boutique design firm is known for creating stylish, harmonious, livable environments.

finefinishes.ca
@fine_finishes_design



KRISTIN SAILORS

Marketing Manager, Dalton Carpet One Floor & Home

Kristin is the marketing manager for Dalton Carpet One's three retail locations in Georgia. She focuses on using innovative and imaginative ways to create unique experiences for Dalton Carpet One's customers through social media and email marketing campaigns. Kristin also designs advertisements to market to their customers through traditional and digital mediums.

daltoncarpetone.com @daltoncarpetone

ADDITIONAL CONTRIBUTIONS:

Korina Khamis of Hibou Design Co.
Eugenia Triandos of Hibou Design & Co.
Kate Davidson of Kate & Co Design
Sara Bederman of Sara Bederman Design
Caty DeLaigle of Dalton Carpet One Floor & Home
Kris Pittard of Dalton Carpet One Floor & Home
Rosemary Lukasiewicz of Dalton Carpet One Floor & Home

